

# Combi Modular System

Standardised centritugal pumps



EN 733 ISO 2858 ISO 5199 API 610



# > Johnson Pump®

SPX FLOW Johnson Pump brand water, chemical and petrochemical standardised pumps represent a range of centrifugal pumps designed and manufactured in our plants in accordance with EN 733 (DIN 24255), ISO 5199 & ISO 2858 (EN 22858 / DIN 24256) or API 610.

A characteristic of our standardised pumps is the large number of material, shaft seal and bearing system options available. This allows us to offer a pump nearly tailor-made for your application using standard components.

Our modular design provides for maximum interchangeability of components between the variants and also with other pump types of the Combi system; thereby greatly limiting the number of spare parts to be kept in stock.

Our CE and ATEX certified pumps can be delivered from our plants as single pumps, pump units with motors, baseplate-mounted pump units and OEM units.

Based in Charlotte, North Carolina, SPX FLOW (NYSE: FLOW) is a multi-industry manufacturing company with operations in more than 35 markets worldwide. SPX FLOW's innovative, world-class products and highly-engineered solutions are helping to meet the needs of a constantly developing world and growing global population. You'll find our innovative solutions in everything from dairy plants and power plants to oil and gas pipelines, and the power grid. SPX FLOW is really everywhere you look.

We help our customers around the globe expand and enhance their food and beverage, power and energy and industrial production processes. For more information, please visit www.spxflow.com

# EN 733 (DIN 24255)



### TECHNICAL DATA

Max. capacity: 1500 m³/h
Max. head: 100 m
Max. system pressure: 10 bar
Max. temp.: 200°C
Max. speed: 3600 rpm

## MATERIALS

	PUMP Casing	PUMP COVER	IMPELLER	SHAFT	SHAFT SLEEVE
CAST IRON	х	х	Х	-	-
NODULAR CAST IRON	x	x	-	-	-
BRONZE	х	х	х	-	-
STAINLESS STEEL	-	-	x	х	x
ALLOY	-	-	-	х	х

SPX FLOW Johnson Pump brand water standardised pump represents a range of horizontal centrifugal pumps ideal as utility or general purpose pumps. The pump is designed to EN733 (DIN24255); however, it has a wider hydraulic field due to a larger number of available sizes.

Flange dimensions, bolt circle and number of holes comply with ISO 7005 PN 10 / PN 16 (ISO 7005  $\approx$  EN 1092-2 (DIN 2533)).

The pump is driven by a standard IEC foot motor. The power is transmitted through a standard or spacer coupling.

Handles all types of low viscosity, clean or slightly contaminated liquids.

# Application fields

- Industry as a general purpose pump
- Utility as a general duty, circulation or water treatment pump
- Agriculture and Horticulture as irrigation and circulation heating pumps

JP\_400\_GB Version: 04/2016 Issued: 03/2016

# [\$05199 I\$02858

(EN22358 / DIN24256)



TECHNICAL DATA

Max. capacity: 800 m³/h
Max. head: 160 m
Max. system pressure: 16 bar
Max. temp.: 200°C
Max. speed: 3600 rpm

### MATERIALS

	PUMP Casing	PUMP COVER	IMPELLER	SHAFT	SHAFT SLEEVE
CAST IRON	х	х	х	-	-
NODULAR CAST IRON	x	х	-	-	
BRONZE	х	х	х	-	х
STAINLESS STEEL	x	x	x	х	х
ALLOY	-	-	-	х	х

SPX FLOW Johnson Pump brand chemical standardised pump complies entirely to ISO 5199, which comprises important technical guidelines for "Chemical pumps" to ensure optimal reliability.

The pump represents a range of horizontal centrifugal pumps, designed to ISO 2858 (EN 22858 / DIN 24256) for heavy duty applications as a process pump in the chemical industry.

Flange dimensions, bolt circle and number of holes comply with ISO 7005 PN 16. The pumps are also available with flanges according to ANSI B16.5-150 lbs (ISO 7005 PN 20).

The pump is driven by a standard IEC foot motor. The power is transmitted through a standard or spacer coupling; also available with magnetic coupling in long as well as close-coupled design.

Handles all types of low viscosity, clean or slightly contaminated liquids.

# Application fields

- Chemical industry as an ISO 5199 compliant pump
- Industry as a heavy duty general purpose pump

# API610



Max. capacity: 350 m³/h
Max. head: 160 m
Max. system pressure: 35 bar

Operating temp. range: -30°C - +350°C Max. viscosity: 300 mm²/s Max. speed: 3600 rpm

## MATERIALS COMBINATIONS API 610 CODE S-1, S-6, S-8, C-6, A-8

	PUMP Casing	PUMP COVER	IMPELLER	SHAFT	BEARING BRACKET
CAST IRON	-	-	х	-	-
NODULAR CAST IRON	-	-	-	-	х
CARBON STEEL	х	х	-	-	х
13% CR- STEEL	х	х	х	-	-
STAINLESS STEEL (316)	x	x	x	x	-
ALLOY STEEL	-	-	-	х	-

other materials upon request

SPX FLOW Johnson Pump brand petrochemical standardised pump represent a range of horizontal centerline supported centrifugal pumps, designed to API610 OH2 standards and to API682 seal standards for heavy duty applications as a process pump in the petrochemical industry.

The construction easily meets the requirements laid down in American Petroleum Institute standard "Centrifugal Pumps For General Refinery Service", API 610.

Flange dimensions, bolt circle and number of holes comply with ISO 7005 PN 50 or PN 20 (ANSI B16.5 300 lbs-150 lbs).

Fully integrated design of pump, IEC motor, API 610 compliable baseplate and accessories. Also available in vertical in-line API 610 OH3 design.

Handles all types of low viscosity, clean or slightly contaminated liquids.

# Application fields

- (Petro)Chemical industry and refineries as an API 610 compliant pump
- Industry as a heavy duty general purpose pump

# Combi Modular System

The Combi system is a modular programme of single stage centrifugal pumps with a high degree of interchangeability of parts between the different pump constructions.

The Combi pumps cover an extensive series of centrifugal pumps which can be supplied as horizontal, vertical and submerged pumps. A number of standards were taken into account in the designing of this pump series; EN 733 (DIN 24255), ISO 2858 (EN22858/DIN24256), ISO 5199 and API 610.

# **COMPONENT MODULES**

The Combi system design can be subdivided into a number of modules:

- bearing unit
- shaft seal
- shaft diameter
- nominal impeller diameter
- hydraulics (impeller/volute combination)

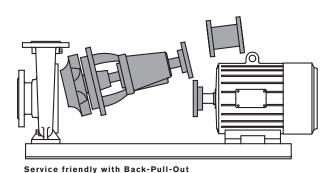
# **ALWAYS THE RIGHT PUMP**

The modular design makes it possible to construct many design variants and it also provides a large degree of interchangeability of components between various pump types and even between the different pump families. This, together with the wide range of materials available, makes it easy to supply the correct design for each specific application; allowing customers to be served in an optimal way.

# SPARE PARTS AND MAINTENANCE

The high interchangeability in spare parts between different sizes and even pump families greatly limits spare parts stock levels.

Maintenance is simple in all the Combi models thanks to the use of standard components and the Back-Pull-Out principle.



Impell Bearing unit Seal covers casing EN 733 - (hydraulic field) API 610

Solids & gaseous content Standardised pumps Compact monobloc Self-priming

# Submerged with dry motor Vertical

# Shaft sealing

- Soft packing, shaft sleeve
- Soft packing, shaft sleeve, lantern ring Soft packing, shaft sleeve, cooling jacket Mechanical seal, unbalanced

- Mechanical seal, unbalanced, shaft sleeve M2V Mechanical seal, unbalanced, shaft sleeve, oil
- quench, intregrated venturi system
  Mechanical seal, balanced, shaft sleeve
- Lip seals, shaft sleeve
- MQ2 Mechanical seal, unbalanced, dry-run protection/ pressure-less quench, shaft sleeve MQ3 Mechanical seal, balanced, dry-run protection/
- pressure-less quench, shaft sleeve Mechanical seal, unbalanced, heating/cooling
- iacket, shaft sleeve
- MW3 Mechanical seal, balanced, heating/cooling jacket, shaft sleeve
  C Cartridge seal assemblies

Seal-less

Magnetic drive

### Mechanical shaft seals according to API 682

- Single seal arrangement 1 type A, pusher type seal
- Single seal arrangement 1 type B, metal bellows 1B
- rotating flexible element
  Single seal arrangement 1 type C, metal bellows
- stationary flexible element stationary flexible element Arrangement 2 Dual seal with unpressurized buffer lower than product type A, pusher type
- Arrangement 2 Dual seal with unpressurized
- Arrangement 2 Dual seal with unpressurized buffer lower than product type B, metal bellows rotating flexible element Arrangement 2 Dual seal with unpressurized buffer lower than product type C, metal bellows stationary flexible element
- Arrangement 3 Dual seal with pressurized buffer
- higher than product type A, pusher type seal Arrangement 3 Dual seal with pressurized buffer higher than product type B, metal bellows
- rotating flexible element
  Arrangement 3 Dual seal with pressurized
  buffer lower than product type C, metal bellows stationary flexible element

# Shaft sealing

The standardised Combi pumps offer a wide

range of shaft sealing options in a variety of materials from **stuffing box packings** to **mechanical seals** to **seal-less** solutions, guaranteeing the optimum shaft sealing for

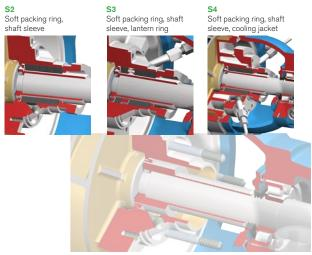
Thanks to the Combi modular system the builtin geometry is fixed for each shaft diameter. This means that all shaft seal variants can be built into the same space in the pump cover.

In addition, cartridge seals may be fitted to

facilitate the replacement of a complete shaft seal set. In particular the API 610 standardised pumps are designed to accommodate all common API 682 compliant cartridge seals.

your application.

### STUFFING BOX PACKINGS - STANDARD TYPE



### Mechanical seals - according to EN 12756 (DIN 24960)



M1 Single mechanical seal, unbalanced



M2 MG12/M7N Single mechanical seal, unbalanced, shaft sleeve



M3 HJ92N/HJ977GN Single mechanical seal, balanced, shaft sleeve



MQ2 MG12 / M7N Single mechanical seal, unbalanced, dry-running protection or pressure-less quench, shaft sleeve



MQ3 HJ92N / HJ977GN Single mechanical seal, balanced, dry-running protection or pressureless quench, shaft sleeve



MW2 MG12 / M7N Single mechanical seal, unbalanced, cooling/ heating jacket, shaft sleeve



MW3 HJ92N / HJ977GN Single mechanical seal, balanced, cooling/heating jacket, shaft sleeve



Cartridge seals single, single with quench and double seals

# MECHANICAL SEALS - ACCORDING TO API 682

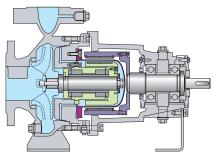
The seal chamber of our API 610 standardised pumps is designed to fit all types of seals, especially API 682 cartridge seals.

# SEAL-LESS

Ideal for the clean, safe and economical pumping of hazardous or expensive liquids. Handles all types of low viscosity, clean or slightly contaminated non-magnetic and aggressive liquids.

The seal-less options are available in two versions; as a frame-mounted, long coupled magnetic drive and as a space-saving, close-coupled magnetic drive.

Easily retrofitted to existing Combi standardised pumps. SPX FLOW seal-less solutions for the Combi series are easy to maintain and are ATEX certified.



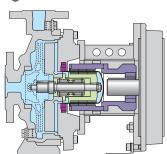
# FRAME MOUNTED LONG-COUPLED MAGNETIC DRIVE

Max. capacity 550 m³/h Max head 160 m

Max pressure 16 bar (25 bar optional)
Max temperature 300°C (350°C optional)

Max viscosity 150 mPas
Max power 99 kW at 3000 rpm
Max torque 315 Nm





# CLOSE-COUPLED MAGNETIC DRIVE

Max. capacity 280 m³/h
Max head 140 m
Max pressure 16 bar (25 bar optional)
Max temperature 200°C
Max viscosity 150 mPas
Max power 45 kW at 3000 rpm
Max torque 168 Nm

# Configuration options

In addition to the standardised horizontal end-suction centrifugal pumps the Combi family offers a number of configurations to suit nearly every application need.

## THERMAL OIL / HOT WATER DESIGN

- Thermal oil applications up to 350°C
- Hot water applications up to 190°C

Seals and bearings placed at a distance away from the heating liquid

Requires no external cooling of the seal faces

## IN-LINE PUMP CASING DESIGN

- Built-in circulation pumps with dry motor in a monobloc design
- The pumps can also be installed vertically on a foundation
  - Specially shaped suction bends ensure low-noise operation and optimum NPSH
  - Impeller mounted directly on extended motor shaft or mounted on stub shaft with standard IEC electric motor

**COMPACT MONOBLOC DESIGN** 

Stub shaft and lantern piece assembly

Space-saving

EC standard flanged motor

## VERTICAL CONFIGURATION

- Space-saving
- Combi monobloc designs need only a V1 electric motor for vertical installation
- Other casing options provide for a base with or without an NPSH optimized, variable position suction bend
- Vertical Universal executed with seal options and bearing construction from the standardized chemical pump

# SELF-PRIMING

- Combination shaft seal and vacuum pump of liquid ring type
- Shaft seal with integrated venturi/ injector system
- Frame mounted IEC motors in horizontal or vertical configurations

# SAFE AND LEAK-PROOF DESIGN

- Total containment inside out and reverse
- · Easy upgrade of mechanical seal pumps to hermetically sealed
- · Easy drive-end maintenance while system remains contained
- Frame mounted long coupled design or close coupled design

# SUBMERGED PUMP WITH DRY MOTOR

- Combi series of vertical, long-shafted sump pumps
- Standard closed impellers. Half open impellers on request, depending on pump size selection and solids content
- Specially developed range for applications in paint spraying installations with water curtains and cleaning installations with solvents

# Black on white with SPX FLOW Johnson Pump





# MATERIAL TRACEABILITY EN 10204 CERTIFICATES

2.1

2.2

3.1

SPX FLOW supplies you with a full range of documentation for our centrifugal pumps; everything from material traceability of the components, through quality assurance at our production plants to testing in-house of the final products.

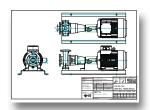
Naturally, our pumps are CE safety certified as well as ATEX explosion protection certified.

SPX FLOW can also supply you with CAD dimensional drawings of our pumps to aid in your planning process.





**ISO 9001 CERTIFICATES** for our production plants



**CAD DIMENSIONAL DRAWINGS**for fitting into customer's pipe
workings





# SAFETY STANDARDS

EC declaration of conformity



# **E**XPLOSION PROTECTION

All of SPX FLOW Johnson Pump Combi centrifugal pumps can be ATEX certified when delivered in assembly with an ATEX certified electric motor.

QHP tests according to ISO 9906

VIBRATION TESTS ACCORDING TO ISO 10816-7

Noise Level tests

# Combi Modular System



Standardised centrifugal pumps

Your local contact:

www.spxflow.com/en/johnson-pump/where-to-buy/

SPX FLOW TECHNOLOGY ASSEN B.V.

Dr. A.F. Philipsweg 51, 9403 AD Assen

P.O. Box 9, 9400 AA Assen, THE NETHERLANDS

P: +31 (0)592 37 67 67

F: +31 (0)592 37 67 60

E: johnson-pump.nl.support@spxflow.com

SPX reserves the right to incorporate our latest design and material changes without notice or obligation.

Design features, materials of construction and dimensional data, as described in this bulletin, are provided for your information only and should not be relied upon unless confirmed in writing. Please contact your local sales representative for product availability in your region. For more information visit www.spxflow.com and www.johnson-pump. com.

The green ">" is a trademark of SPX FLOW, Inc.

JP\_400\_GB Version: 04/2016 Issued: 03/2016

COPYRIGHT © 2016 SPX FLOW, Inc.